

Qatar Monthly Key Banking Indicators

January 2025

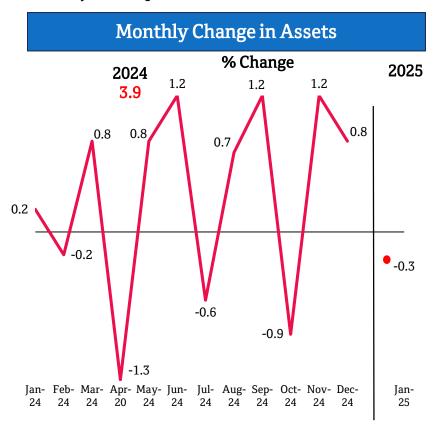
Contents

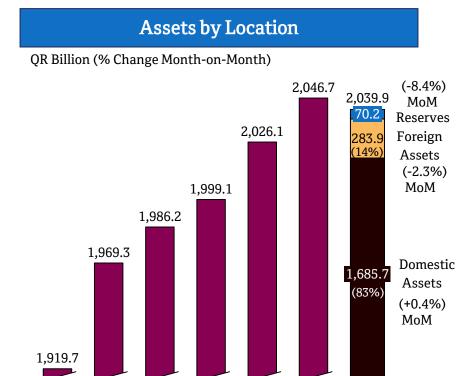
Commercial Banks Total Assets	3
Commercial Banks Credit Facilities	4
Commercial Banks Deposits	5
Net Interbank Position	6
Loans to Deposits Ratio	7
Loan Provisions to Gross Loans	8
Key Monthly Banking Sector Statistics	9



Commercial Banks Total Assets

As at January 2025





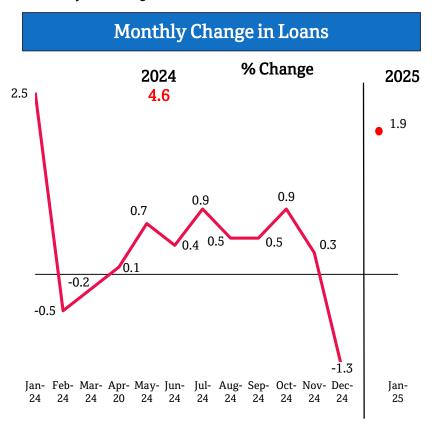
Sep-23 Dec-23 Mar-24 Jun-24 Sep-24 Dec-24 Jan-25

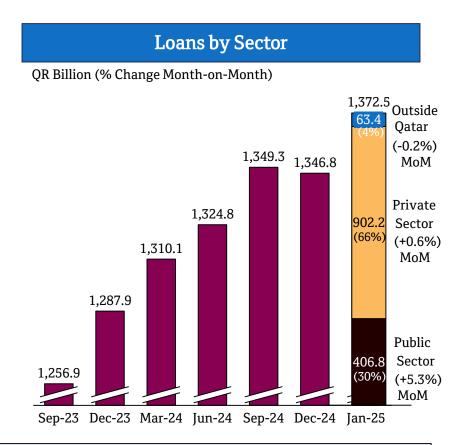
- Total Assets edged lower by 0.3% during January 2025 to QR2.040 trillion
- Total Assets slide in January 2025 was mainly due to a decline by 2.3% in Foreign Assets and a 8.4% drop in Reserves
- Total Assets gained by 3.9% in 2024, compared to a growth of 3.4% in 2023. Assets grew by an average 5.7% over the past five years (2020-2024)
- Liquid Assets to Total Assets moved lower to 30.2% in January 2025, compared to 31.3% in December 2024



Commercial Banks Credit Facilities

As at January 2025



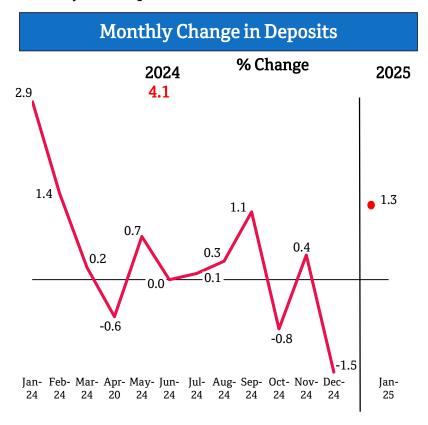


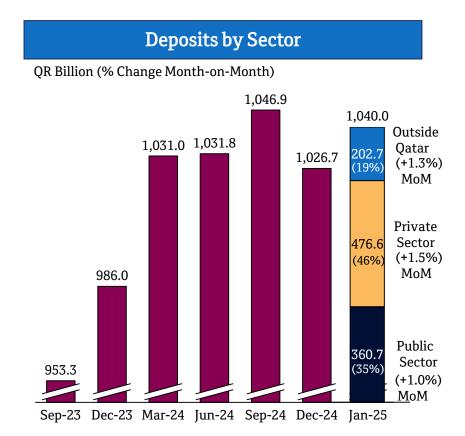
- Loans increased by 1.9% during January 2025 to reach QR1,372.5bn
- Loans rise in January 2025 was mainly due to a jump by 5.3% in the Public Sector
- Loans went up by 4.6% in 2024, compared to a growth of 2.5% in 2023. Loans grew by an average 5.4% over the past five years (2020-2024)
- Loan Provisions to Gross Loans was marginally lower at 3.8% in January 2025, compared to 3.9% in December 2024



Commercial Banks Deposits

As at January 2025



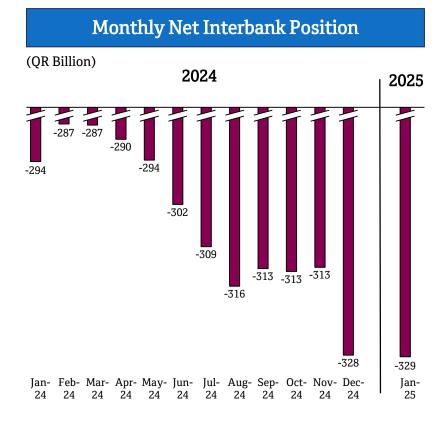


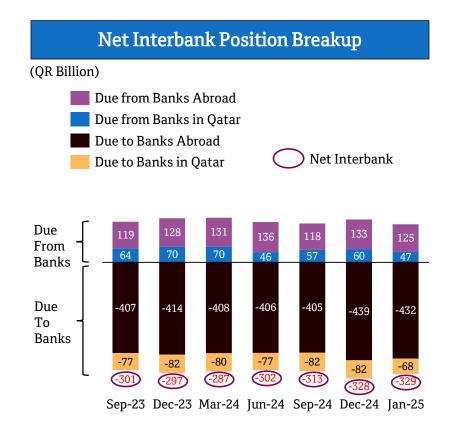
- Deposits went up by 1.3% during January 2025 to reach QR1,040.0bn
- Deposits gain in January 2025 was mainly due to a surge by 1.5% in Private Sector Deposits and a rise by 1.0% in Public Sector Deposits
- Deposits increased 4.1% in 2024, compared to a decline by 1.3% in 2023. Deposits grew by an average 3.9% over the past five years (2020-2024)



Net Interbank Position

As at January 2025





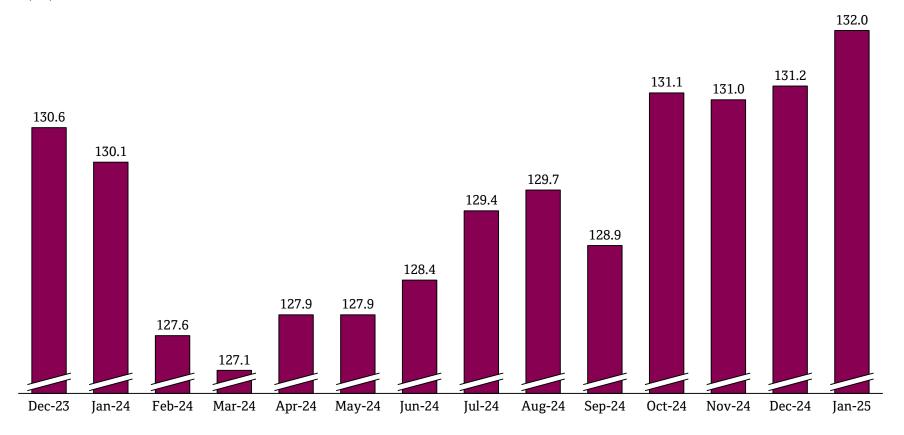
- The Net Interbank Position remained negative at QR329bn as at January 2025
- Due from Banks totaled QR171.5bn as at January 2025
- Due to Banks totaled QR500.0bn as at January 2025
- Due to Banks Abroad reached a high of QR439.1bn in December 2024



Loans to Deposits Ratio

As at January 2025

(%)



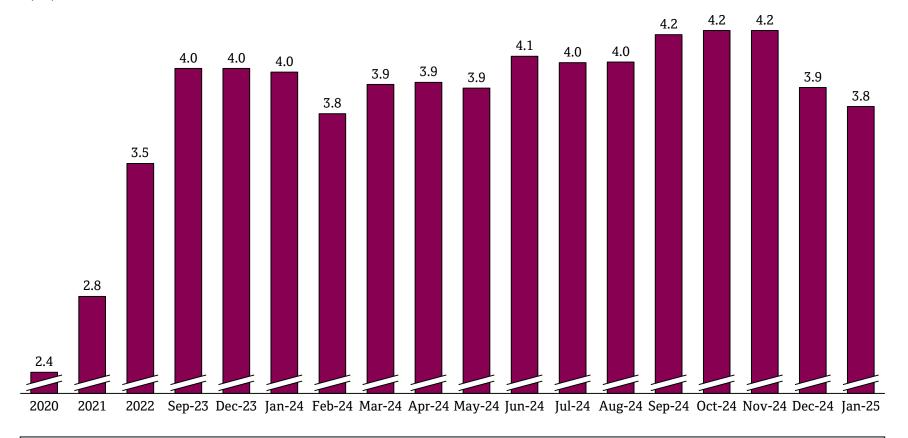
- Loans to Deposits ratio moved up to 132.0% as at January 2025
- Loans increased by 1.9% in January 2025 to reach QR1,372.5bn, while Deposits went up by 1.3% in January 2025 to reach QR1,040.0bn



Loan Provisions to Gross Loans

As at January 2025

(%)



- Loan Provisions to Gross Loans was marginally lower at 3.8% as at January 2025
- Loan Provisions have increased from 2.4% in 2020 to 4.0% in 2023 and stood at 3.8% as at January 2025 as Banks have been provisioning for Stage 2 and Stage 3 Loans mainly emanating from Contracting and Real Estate Sectors



Key Monthly Banking Sector Statistics

As at January 2025

(In QR mn)	Dec-23	Mar-24	Jun-24	Sep-24	Oct-24	Nov-24	Dec-24	Jan-25	Change MoM	Change 2024
Total Assets	1,969,348	1,986,190	1,999,115	2,026,097	2,006,943	2,030,687	2,046,724	2,039,866	-0.3%	3.9%
Total Credit (Loans)	1,287,935	1,310,140	1,324,814	1,349,325	1,361,452	1,364,860	1,346,752	1,372,454	1.9%	4.6%
Total Deposits	985,984	1,031,034	1,031,817	1,046,901	1,038,371	1,042,120	1,026,740	1,040,001	1.3%	4.1%
Loan to Deposit Ratio	131%	127%	128%	129%	131%	131%	131%	132%		
Credit Facilities (Geographic)										
Total Domestic Credit	1,231,950	1,254,801	1,261,607	1,285,548	1,296,963	1,300,588	1,283,198	1,309,022	2.0%	4.2%
Total International Credit	55,985	55,339	63,207	63,777	64,489	64,273	63,554	63,432	-0.2%	13.5%
Domestic Credit Facilities - Public Sector										
Government	106,159	113,859	110,979	115,256	124,249	119,750	110,002	124,666	13.3%	3.6%
Government Institutions	239,331	247,438	250,630	255,400	255,447	255,367	257,858	263,599	2.2%	7.7%
Semi-Government Institutions	22,662	22,720	20,596	20,783	20,596	20,592	18,575	18,542	-0.2%	-18.0%
Total Domestic Public Sector Credit	368,152	384,018	382,205	391,439	400,292	395,709	386,435	406,807	5.3%	5.0%
Domestic Credit Facilities - Private Sector										
General Trade	183,394	185,820	188,826	190,000	193,028	194,156	194,427	197,255	1.5%	6.0%
Industry	16,034	15,817	16,048	15,543	15,575	,	14,557	14,560	0.0%	-9.2%
Contractors	38,803	37,108	37,470	37,395	37,619	· · · · · ·	33,052	34,045	3.0%	-14.8%
Real Estate	171,912	171,799	179,257	186,997	186,526	189,949	187,430	189,286	1.0%	9.0%
Consumption & Others	181,518	182,647	175,486	181,461	180,020	182,194	180,025	178,510	-0.8%	-0.8%
Services	272,136	277,592	282,314	282,714	283,904	285,584	287,272	288,559	0.4%	5.6%
Total Domestic Private Sector Credit	863,798	870,783	879,402	894,110	896,671	904,879	896,763	902,215	0.6%	3.8%
Deposit Details (Geographic)										
Resident Deposits	806,932	841,051	834,832	847,588	842,675	843,775	826,700	837,325	1.3%	2.4%
Non-resident Deposits	179,052	189,983	196,985	199,313	195,696	198,345	200,040	202,675	1.3%	11.7%
· · · · · · · · · · · · · · · · · · ·	,,,,			,	,		,.	,,,,,,,,,,,,,,,,,,,,,,,,,,,,,,,,,,,,,,,		· · · · · · · · · · · · · · · · · · ·
Deposits - Public Sector (Domestic)										
Government	97,003	112,952	116,226	123,369	122,392	121,690	121,780	121,052	-0.6%	25.5%
Government Institutions	192,611	208,359	205,035	208,380	200,019	200,165	189,818	187,310	-1.3%	-1.5%
Semi Government Institutions	53,019	48,336	45,651	46,304	47,734	47,537	45,404	52,336	15.3%	-14.4%
Total Public Sector Deposit	342,634	369,647	366,912	378,052	370,145	369,391	357,002	360,698	1.0%	4.2%
Deposits - Private Sector (Domestic)										
Personal	246,383	257,233	259,338	264,086	264,087	264,806	264,137	267,608	1.3%	7.2%
Companies & Institutions	217,915	214,171	208,583	205,450	208,443	,	205,562	209,019	1.7%	-5.7%
Total Private Sector Deposit	464,298	471,404	467,920	469,536	472,530	474,384	469,699	476,627	1.5%	1.2%

Source: QCB



Contacts

QNB Financial Services Co. W.L.L. Contact Center: (+974) 4476 6666 info@qnbfs.com.qa Doha, Qatar

Saugata Sarkar, CFA, CAIA Head of Research saugata.sarkar@qnbfs.com.qa

Shahan Keushgerian Senior Research Analyst shahan.keushgerian@qnbfs.com.qa

Phibion Makuwerere, CFA Senior Research Analyst phibion.makuwerere@qnbfs.com.qa

Roy Thomas Senior Research Analyst roy.thomas@qnbfs.com.qa

Dana Saif Al Sowaidi Research Analyst dana.alsowaidi@qnbfs.com.qa

anbfs.com

Disclaimer and Copyright Notice: This publication has been prepared by QNB Financial Services Co. W.L.L. ("QNBFS") a wholly-owned subsidiary of Qatar National Bank (Q.P.S.C.). QNBFS is regulated by the Qatar Financial Markets Authority and the Qatar Exchange.

Qatar National Bank (Q.P.S.C.) is regulated by the Qatar Central Bank. This publication expresses the views and opinions of QNBFS at

a given time only. It is not an offer, promotion or recommendation to buy or sell securities or other investments, nor is it intended to constitute legal, tax, accounting, or financial advice. QNBFS accepts no liability whatsoever for any direct or indirect losses arising from use of this report. Any investment decision should depend on the individual circumstances of the investor and be based on specifically engaged investment advice. We therefore strongly advise potential investors to seek independent professional advice before making any investment decision. Although the information in this report has been obtained from sources that QNBFS believes to be reliable, we have not independently verified such information and it may not be accurate or complete. QNBFS does not make any representations or warranties as to the accuracy and completeness of the information it may contain, and declines any liability in that respect. For reports dealing with Technical Analysis, expressed opinions and/or recommendations may be different or contrary to the opinions/recommendations of QNBFS Fundamental Research as a result of depending solely on the historical technical data (price and volume). QNBFS reserves the right to amend the views and opinions expressed in this publication at any time. It may also express viewpoints or make investment decisions that differ significantly from, or even contradict, the views and opinions included in this report. This report may not be reproduced in whole or in part without permission from QNBFS.

COPYRIGHT: No part of this document may be reproduced without the explicit written permission of QNBFS.

